GP1U58X Series

■ Features

- 1. Less sensitive to fluorescent lamp driven by inverter
- 2. Various B.P.F. (Band Pass Filter) frequency

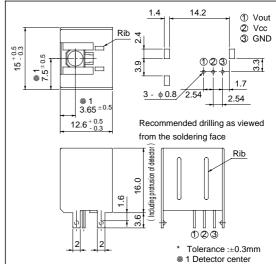
■ Applications

- 1. TVs
- 2. VCRs
- 3. Audio equipment
- 4. Air conditioners

IR Detecting Unit For Remote Control

■ Outline Dimensions

(Unit : mm)



■ Absolute Maximum Ratings

 $(Ta = 25^{\circ}C)$

Parameter	Symbol	Rating	Unit
Operating supply voltage	V _{cc}	0 to 6.3	V
*1 Operating temperature	T opr	- 10 to +70	°C
Storage temperature	T stg	- 20 to +70	°C
*2 Soldering temperature	T sol	260	°C

^{*1} No dew formation

■ Recommended Operating Conditions

Parameter	Symbol	Value	Unit
Operating supply voltage	Vcc	4.7 to 5.3	V

^{*2} For 5 seconds

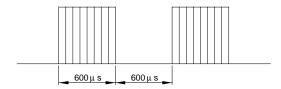
■ Electrical Characteristics

	Ta	= 25	°C.	V	$_{\rm CC}$ =+	5V	1
ν.	1 u	- 25	\sim	•	CC = 1	J 1	,

Parameter	Symbol	Conditions	MIN.	TYP.	MAX.	Unit
Dissipation current	Icc	No input light	-	-	5.0	mA
High level output voltage	V _{OH}		V _{CC} - 0.5	-	-	V
Low level output voltage	V _{OL}	*3	-	-	0.45	V
High level pulse width	T 1	3	400	-	800	
Low level pulse width	T 2		400	-	800	μs
B.P.F. center frequency	fo	-	-	*440	-	kHz

^{*3} The burst wave as shown in the following figure shall be transmitted by the transmitter shown in Fig. 1.

^{*4} Diversified models with a different B.P.F frequency, as shown in a separate table, are also available.

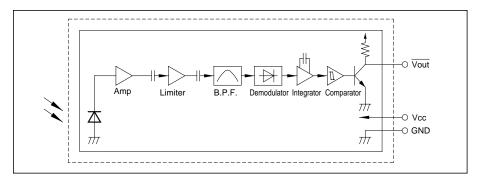


The value of f_{O} is shown in a separate table. Duty 50%

■ Model Line-up

Model No.	B.P.F. frequency	Unit
GP1U58X	40	
GP1U580X	36	
GP1U581X	38	1.11
GP1U582X	36.7	kHz
GP1U583X	32.75	
GP1U587X	56.8	

■ Internal Block Diagram



■ Performance

Using the transmitter shown in Fig. 1, the output signal of the light detecting unit is good enough to meet the following items in the standard optical system in Fig. 2.

- (1) Linear reception distance characteristics
 - When L= 0.2 to 8m, Ee<10 lx and $\phi = 0^{\circ}$ in Fig. 2, the output signal shall meet the electrical characteristics in the attached list.
- (2) Sensitivity angle reception distance characteristics
 - When L= 0.2 to 6m, Ee< 10 lx and $\phi \le 30^{\circ}$ in Fig. 2, the output signal shall meet the electrical characteristics in the attached list.
- (3) Anti outer peripheral light reception distance characteristics When L= 0.2 to 4m, Ee<= 300 lx and ϕ = 0° in Fig. 2, the output signal shall meet the electrical characteristics in the attached list.

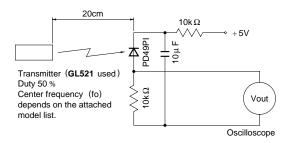


Fig. 1. Transmitter

In the above figure, the transmitter should be set so that the output Vout can be $40mV_{PP}$. However, the PD49PI to be used here should be of the short-circuit current I_{SC} = 2.6 μ A at E_{V} = 100~lx.

(E_v is an illuminance by CIE standard light source A(tungsten lamp).)

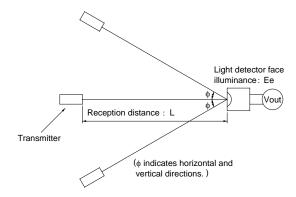


Fig. 2. Standard optical system

■ Precautions for Use

- Use the light emitting unit (remote control transmitter), in consideration of performance, characteristics and operating condition of light emitting device and the characteristics of the light detecting unit.
- (2) Pay attention to a malfunction of the light detecting unit when the surface is stained with dust and refuse. Care must be taken not to touch the light detector surface. If it should be dirty, wipe off with soft cloth so as to prevent scratch. In case some solvents are required, use metyl alcohol, ethyl alcohol or isoprophyl alcohol. Also, protect the light detecting unit against flux and others.
- (3) The shield case chall be grounded on PWB pattern.
- (4) Do not apply unnecessary force to the terminals and case form outside.
- (5) Do not push the light detector surface (photodiode) from outside.
- (6) To avoid the electorstatic breakdown of IC, handle the unit under the condition of grounding with human body, soldering iron, etc.
- (7) In case of adopting the infrared light detecting unit for the wireless remote control, use it in accordance with the transmission scheme and the signal format recommended in "Countermeasures for malfunction prevention of home appliances with infrared remote control" issued form Japan Association of Electrical Home Appliances (AEHA) in July 1987.
- (8) As for other general cautions, refer to the chapter "Precautions for Use"